
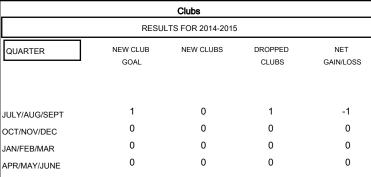


MONTHLY MEMBERSHIP PROGRESS REPORT

District 24 E

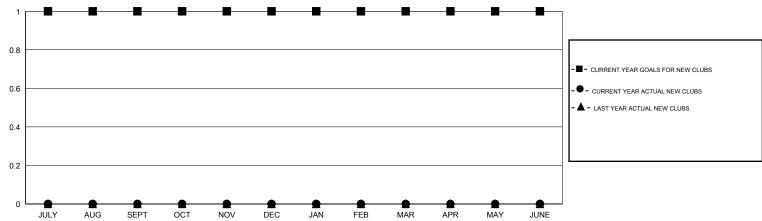
Results as of: 1/31/2015



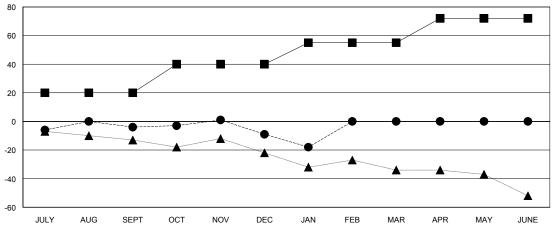


Members									
RESULTS FOR 2014-2015									
QUARTER	NEW MEMBER GOAL	CHARTER AND NEW MEMBERS ADDED	DROPPED MEMBERS	NET GAIN/LOSS					
JULY/AUG/SEPT	20 20	20 27	24 32	-4 -5					
OCT/NOV/DEC JAN/FEB/MAR	15	3	12	-9					
APR/MAY/JUNE	17	0	0	0					

GOALS AND ACTUAL NEW CLUBS CUMULATIVE







-■- CURRENT YEAR GOALS FOR NEW	
MEMBERS.	

- CURRENT YEAR ACTUAL MEMBERS

- ▲ - LAST YEAR ACTUAL MEMBERS

DROPPED CLUBS: 1	
DROPPED MEMBERS	
DECEASED	8
CLUB CANCELLED	4
OTHER TOTAL	56 68

17 CLUBS OF 36 ADDED 1 OR MORE NEW MEMBERS	GENDER DISTRIBL MALE FEMALE	OTION 666 (76.55%) 204 (23.45%)	
CLICK HERE FOR HEALTH ASSESSMENT DATA	FAMILY UNIT MEMBERS		124

HEAD OF HOUSEHOLD NON-HEAD OF HOUSEHOLD

62

62